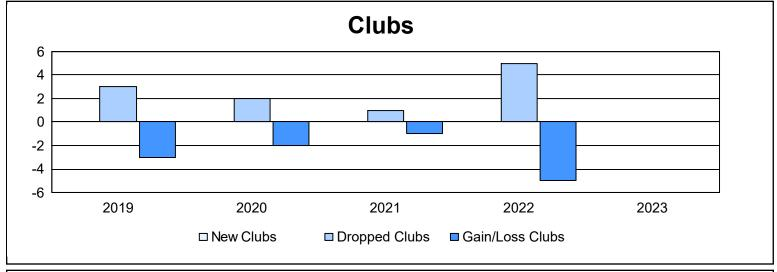
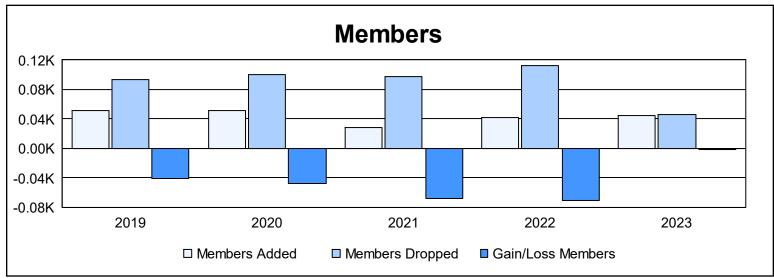
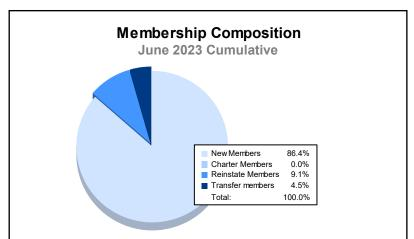
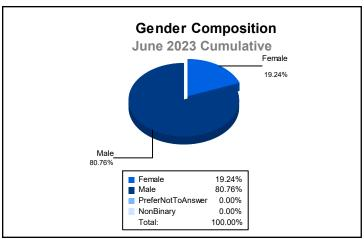
District 9 NW As of June 2023 Cumulative

Year	New Clubs	Dropped Clubs	Gain/ Loss Clubs	New Members	Charter Members	Reinstate Members	Transfer Members	Total Member Added	Total Members Dropped	Gain/ Loss Members
2018-2019	0	3	-3	37	2	11	2	52	93	-41
2019-2020	0	2	-2	49	0	1	2	52	100	-48
2020-2021	0	1	-1	25	0	2	2	29	97	-68
2021-2022	0	5	-5	38	0	1	3	42	113	-71
2022-2023	0	0	0	38	0	4	2	44	46	-2
Average	0	2	-2	37	0	4	2	44	90	-46









MBR0065 Page 2 of 2 8/7/2023 3:46:57PM